

Synonym

Spike, Sprotein RBD, Spike glycoprotein Receptor-binding domain, S glycoprotein RBD, Spike protein RBD

Source

SARS-CoV-2 Spike RBD (L452R, T478K), Fc Tag (SPD-C525e) is expressed from human 293 cells (HEK293). It contains AA Arg 319 - Lys 537 (Accession # QHD43416.1 (L452R, T478K)). The L452R, T478K mutations were identified in the SARS-CoV-2 variants which emerged in India (known as Delta or B.1.617.2).

Predicted N-terminus: Arg 319

Molecular Characterization



This protein carries a human IgG1 Fc tag at the C-terminus

The protein has a calculated MW of 51.1 kDa. The protein migrates as 60-65 kDa under reducing (R) condition (SDS-PAGE) due to glycosylation.

Endotoxin

Less than 1.0 EU per µg by the LAL method.

Purity

>95% as determined by SDS-PAGE.

>90% as determined by SEC-MALS.

Formulation

Lyophilized from 0.22 µm filtered solution in 50 mM Tris,100 mM Glycine,25 mM Arginine,150 mM NaCl,pH7.5 with trehalose as protectant.

Contact us for customized product form or formulation.

Reconstitution

Please see Certificate of Analysis for specific instructions.

For best performance, we strongly recommend you to follow the reconstitution protocol provided in the CoA.

Storage


For long term storage, the product should be stored at lyophilized state at -20°C or lower.

Please avoid repeated freeze-thaw cycles.

This product is stable after storage at:

- -20°C to -70°C for 12 months in lyophilized state;
- -70°C for 3 months under sterile conditions after reconstitution.

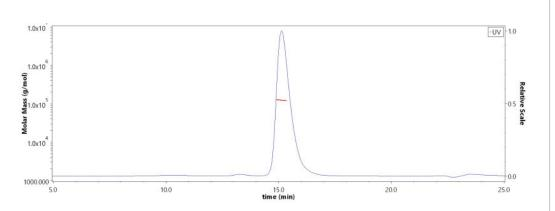
SDS-PAGE



SARS-CoV-2 Spike RBD (L452R, T478K), Fc Tag on SDS-PAGE under reducing (R) condition. The gel was stained overnight with Coomassie Blue. The purity of the protein is greater than 95%.

Bioactivity-ELISA

SEC-MALS



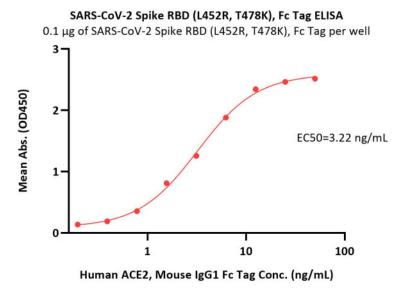
The purity of SARS-CoV-2 Spike RBD (L452R, T478K), Fc Tag (Cat. No. SPD-C525e) is more than 90% and the molecular weight of this protein is around 115-135 kDa verified by SEC-MALS.

Report 1

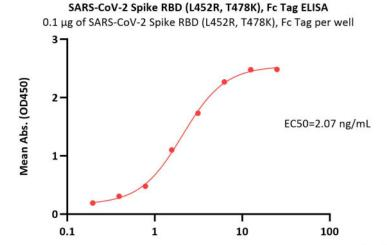
SARS-CoV-2 Spike RBD Protein (L452R, T478K), Fc Tag (MALS verified)

Catalog # SPD-C525e





Immobilized SARS-CoV-2 Spike RBD (L452R, T478K), Fc Tag (Cat. No. SPD-C525e) at 1 μ g/mL (100 μ L/well) can bind Human ACE2, Mouse IgG1 Fc Tag (Cat. No. AC2-H5205) with a linear range of 0.2-6 ng/mL (QC tested).



Anti-SARS-CoV-2 Spike RBD Antibody, Chimeric mAb, Human IgG1 Conc. (ng/mL)

Immobilized SARS-CoV-2 Spike RBD (L452R, T478K), Fc Tag (Cat. No. SPD-C525e) at 1 μ g/mL (100 μ L/well) can bind Anti-SARS-CoV-2 Spike RBD Antibody, Chimeric mAb, Human IgG1 (Cat. No. S1N-M122) with a linear range of 0.2-3 ng/mL (Routinely tested).

Background

It's been reported that Coronavirus can infect the human respiratory epithelial cells through interaction with the human ACE2 receptor. The spike protein is a large type I transmembrane protein containing two subunits, S1 and S2. S1 mainly contains a receptor binding domain (RBD), which is responsible for recognizing the cell surface receptor. S2 contains basic elements needed for the membrane fusion. The S protein plays key parts in the induction of neutralizing-antibody and T-cell responses, as well as protective immunity.

Clinical and Translational Updates

Please contact us via <u>TechSupport@acrobiosystems.com</u> if you have any question on this product.