

Synonym

OX40L,TNFSF4,CD252,Glycoprotein Gp34,TXGP1,CD134 ligand,CD134L

Source

Rat OX40 Ligand, His Tag(OXL-R5248) is expressed from human 293 cells (HEK293). It contains AA Gln 49 - Leu 199 (Accession # Q9Z2P3-1). Predicted N-terminus: His

Molecular Characterization

This protein carries a polyhistidine tag at the N-terminus.

The protein has a calculated MW of 53.8 kDa. The protein migrates as 58-68 kDa under non-reducing (NR) condition (SDS-PAGE) due to glycosylation.

Endotoxin

Less than 1.0 EU per µg by the LAL method.

Purity

>95% as determined by SDS-PAGE.

Formulation

Lyophilized from 0.22 μm filtered solution in PBS, pH7.4 with trehalose as protectant.

Contact us for customized product form or formulation.

Reconstitution

Please see Certificate of Analysis for specific instructions.

For best performance, we strongly recommend you to follow the reconstitution protocol provided in the CoA.

Storage


For long term storage, the product should be stored at lyophilized state at -20°C or lower.

Please avoid repeated freeze-thaw cycles.

This product is stable after storage at:

- -20°C to -70°C for 12 months in lyophilized state;
- -70°C for 3 months under sterile conditions after reconstitution.

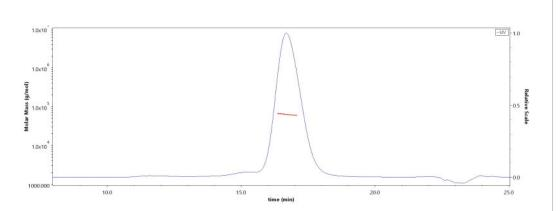
SDS-PAGE



Rat OX40 Ligand, His Tag on SDS-PAGE under non-reducing (NR) condition. The gel was stained with Coomassie Blue. The purity of the protein is greater than 95%.

Bioactivity-ELISA

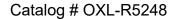
SEC-MALS



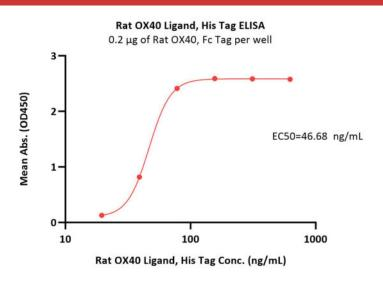
The purity of Rat OX40 Ligand, His Tag (Cat. No. OXL-R5248) is more than 85% and the molecular weight of this protein is around 55-70 kDa verified by SEC-MALS.

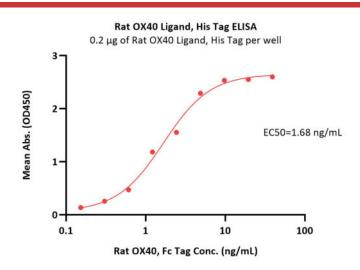
Report

Rat OX40 Ligand / TNFSF4 Protein, His Tag (active trimer) (MALS verified)









Immobilized Rat OX40, Fc Tag (Cat. No. OX0-R5253) at 2 μ g/mL (100 μ L/well) can bind Rat OX40 Ligand, His Tag (Cat. No. OXL-R5248) with a linear range of 20-78 ng/mL (QC tested).

Immobilized Rat OX40 Ligand, His Tag (Cat. No. OXL-R5248) at 2 μ g/mL (100 μ L/well) can bind Rat OX40, Fc Tag (Cat. No. OX0-R5253) with a linear range of 0.2-5 ng/mL (Routinely tested).

Background

Tumor necrosis factor ligand superfamily member 4 (TNFSF4) is also known as glycoprotein Gp34, OX40 ligand (OX40L), TAX transcriptionally-activated glycoprotein 1 and CD252, which belongs to the tumor necrosis factor family. TNFSF4 is the ligand for CD134 and is expressed on such cells as DC2s (a subtype of dendritic cells) enabling amplification of Th2 cell differentiation. The interaction of TNFSF4-TNFSF4 is involved in the pathogenesis of multiple autoimmune and inflammatory diseases such as systemic lupus erythematosus (SLE), carotid artery disease and cancer. Furthermore, similar to other TNF superfamily members, membrane-bound OX40 Ligand (TNFSF4) exists as a homotrimer. Human TNFSF4 shares 46% amino acid sequence identity with its mouse counterpart.

Clinical and Translational Updates

Please contact us via <u>TechSupport@acrobiosystems.com</u> if you have any question on this product.