Biotinylated Cynomolgus / Rhesus macaque OX40 / TNFRSF4 / CD134 Protein, His,Avitag™

Catalog # OX0-C82E9



Synonym

TNFRSF4,OX40,CD134,OX40L receptor,ACT35,TXGP1L

Source

Biotinylated Cynomolgus / Rhesus macaque OX40, His,Avitag(OX0-C82E9) is expressed from human 293 cells (HEK293). It contains AA Lys 28 - Ala 214 (Accession # XP 001090870.1).

Predicted N-terminus: Lys 28

Molecular Characterization

OX40(Lys 28 - Ala 214) XP_001090870.1 Poly-his

This protein carries a polyhistidine tag at the C-terminus, followed by an Avi tag (AvitagTM).

The protein has a calculated MW of 23.8 kDa. The protein migrates as 40-45 kDa under reducing (R) condition (SDS-PAGE) due to glycosylation.

Labeling

Biotinylation of this product is performed using AvitagTM technology. Briefly, the single lysine residue in the Avitag is enzymatically labeled with biotin.

Protein Ratio

Passed as determined by the HABA assay / binding ELISA.

Endotoxin

Less than 1.0 EU per µg by the LAL method.

Purity

>90% as determined by SDS-PAGE.

Formulation

Lyophilized from $0.22~\mu m$ filtered solution in PBS, pH7.4 with trehalose as protectant.

Contact us for customized product form or formulation.

Reconstitution

Please see Certificate of Analysis for specific instructions.

For best performance, we strongly recommend you to follow the reconstitution protocol provided in the CoA.

Storage


For long term storage, the product should be stored at lyophilized state at -20°C or lower.

Please avoid repeated freeze-thaw cycles.

This product is stable after storage at:

- -20°C to -70°C for 12 months in lyophilized state;
- -70°C for 3 months under sterile conditions after reconstitution.

SDS-PAGE



Biotinylated Cynomolgus / Rhesus macaque OX40, His, Avitag on SDS-PAGE under reducing (R) condition. The gel was stained with Coomassie Blue. The purity of the protein is greater than 90%.

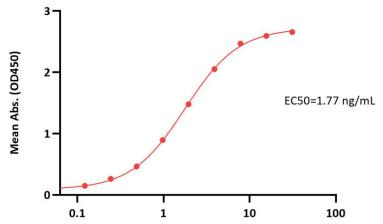
Bioactivity-ELISA

Biotinylated Cynomolgus / Rhesus macaque OX40 / TNFRSF4 / CD134 Protein, His,Avitag™

Catalog # OX0-C82E9



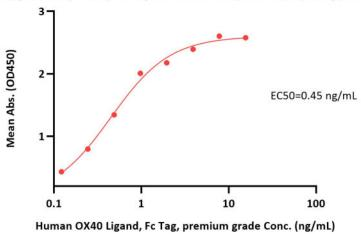
Biotinylated Cynomolgus / Rhesus macaque OX40, His,Avitag ELISA 0.1 µg of Biotinylated Cynomolgus / Rhesus macaque OX40, His,Avitag per well



Cynomolgus / Rhesus macaque OX40 Ligand, Mouse IgG2a Fc Tag Conc. (ng/mL)

Immobilized Biotinylated Cynomolgus / Rhesus macaque OX40, His,Avitag (Cat. No. OX0-C82E9) at 1 μ g/mL (100 μ L/well) on streptavidin (Cat. No. STN-N5116) precoated (0.5 μ g/well) plate can bind Cynomolgus / Rhesus macaque OX40 Ligand, Mouse IgG2a Fc Tag (Cat. No. OXL-R5259) with a linear range of 0.1-4 ng/mL (QC tested).

Biotinylated Cynomolgus / Rhesus macaque OX40, His, Avitag ELISA 0.1 μ g of Biotinylated Cynomolgus / Rhesus macaque OX40, His, Avitag per well



Immobilized Biotinylated Cynomolgus / Rhesus macaque OX40, His,Avitag (Cat. No. OX0-C82E9) at 1 μ g/mL (100 μ L/well) on streptavidin (Cat. No. STN-N5116) precoated (0.5 μ g/well) plate can bind Human OX40 Ligand, Fc Tag, premium grade (Cat. No. OXL-H5266) with a linear range of 0.1-1 μ g/mL (Routinely tested).

Background

Tumor necrosis factor receptor superfamily member 4 (TNFRSF4) is also known as ACT35 antigen, OX40L receptor, TAX transcriptionally-activated glycoprotein 1 receptor, CD antigen CD134, OX40. OX40 / TNFRSF4 contains four TNFR-Cys repeats. TNFRSF4 is receptor for TNFSF4 / OX40L / GP34 and can interacts with TRAF2, TRAF3 and TRAF5.

Clinical and Translational Updates

Please contact us via <u>TechSupport@acrobiosystems.com</u> if you have any question on this product.