## Influenza B [PHUKET/3073/2013] Neuraminidase (NA) Protein, His Tag (SPR verified)

Catalog # NEE-V5246



### Synonym

NA, Neuraminidase

#### Source

Influenza B [PHUKET/3073/2013] Neuraminidase (NA) Protein, His Tag (NEE-V5246) is expressed from human 293 cells (HEK293). It contains AA Ser 34 - Leu 466 (Accession # EPI\_ISL\_161843, GISAID).

Predicted N-terminus: His

#### **Molecular Characterization**

Poly-his Neuraminidase (NA)(Ser 34 - Leu 466)
EPI\_ISL\_161843

This protein carries a polyhistidine tag at the N-terminus.

The protein has a calculated MW of 55.6 kDa. The protein migrates as 70-90 kDa when calibrated against <u>Star Ribbon Pre-stained Protein Marker</u> under reducing (R) condition (SDS-PAGE) due to glycosylation.

#### **Endotoxin**

Less than 1.0 EU per µg by the LAL method.

### **Purity**

>90% as determined by SDS-PAGE.

#### **Formulation**

Supplied as 0.2 µm filtered solution in PBS, pH7.4 with trehalose as protectant.

Contact us for customized product form or formulation.

### **Shipping**

This product is supplied and shipped with dry ice, please inquire the shipping cost.

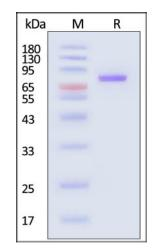
## Storage

Please avoid repeated freeze-thaw cycles.

This product is stable after storage at:

- The product MUST be stored at -70°C or lower upon receipt;
- -70°C for 3 months under sterile conditions.

#### **SDS-PAGE**



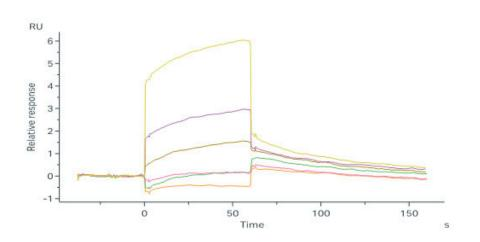
Influenza B [PHUKET/3073/2013] Neuraminidase (NA) Protein, His Tag on SDS-PAGE under reducing (R) condition. The gel was stained with Coomassie Blue. The purity of the protein is greater than 90% (With <u>Star Ribbon Prestained Protein Marker</u>).

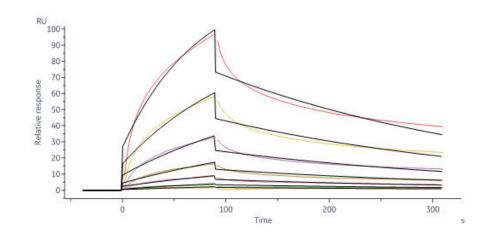
### **Bioactivity-SPR**

# Influenza B [PHUKET/3073/2013] Neuraminidase (NA) Protein, His Tag (SPR verified)

Catalog # NEE-V5246







Influenza B [PHUKET/3073/2013] Neuraminidase (NA) Protein, His Tag (Cat. No. NEE-V5246) immobilized on CM5 Chip can bind N-Acetylneuraminic Acid (NANA,Neu5Ac) with an affinity constant of 1.11 mM as determined in a SPR assay (Biacore 8K) (QC tested).

a-Neu5Ac-PAA-biotin immobilized on SA Chip can bind Influenza B [PHUKET/3073/2013] Neuraminidase (NA) Protein, His Tag (Cat. No. NEE-V5246) with an affinity constant of 83.4 nM as determined in a SPR assay (Biacore 8K) (Routinely tested).

### Background

Neuraminidase (NA) and hemagglutinin (HA) are major membrane glycoproteins found on the surface of influenza virus. Hemagglutinin binds to the sialic acid-containing receptors on the surface of host cells during initial infection and at the end of an infectious cycle. Neuraminidase, on the other hand, cleaves the HA-sialic acid bondage from the newly formed virions and the host cell receptors during budding. Neuraminidase thus is described as a receptor-destroying enzyme which facilitates virus release and efficient spread of the progeny virus from cell to cell.

# **Clinical and Translational Updates**

Please contact us via <u>TechSupport@acrobiosystems.com</u> if you have any question on this product.