

Synonym

LILRB2,ILT4,LIR2,MIR10,CD85d

Source

Biotinylated Human LILRB2 Protein, His, Avitag(LI2-H82E7) is expressed from human 293 cells (HEK293). It contains AA Gln 22 - Val 461 (Accession # Q8N423-1).

Predicted N-terminus: Gln 22

Molecular Characterization

LILRB2(Gln 22 - Val 461)
Q8N423-1
Poly-his
Avi

This protein carries a polyhistidine tag at the C-terminus, followed by an Avi tag (AvitagTM)

The protein has a calculated MW of 51.3 kDa. The protein migrates as 60-66 kDa under reducing (R) condition (SDS-PAGE) due to glycosylation.

Labeling

Biotinylation of this product is performed using AvitagTM technology. Briefly, the single lysine residue in the Avitag is enzymatically labeled with biotin.

Protein Ratio

Passed as determined by the HABA assay / binding ELISA.

Endotoxin

Less than 1.0 EU per µg by the LAL method.

Purity

>90% as determined by SDS-PAGE.

>90% as determined by SEC-MALS.

Formulation

Lyophilized from $0.22~\mu m$ filtered solution in PBS, pH7.4 with trehalose as protectant.

Contact us for customized product form or formulation.

Reconstitution

Please see Certificate of Analysis for specific instructions.

For best performance, we strongly recommend you to follow the reconstitution protocol provided in the CoA.

Storage


For long term storage, the product should be stored at lyophilized state at -20°C or lower.

Please avoid repeated freeze-thaw cycles.

This product is stable after storage at:

- -20°C to -70°C for 12 months in lyophilized state;
- -70°C for 3 months under sterile conditions after reconstitution.

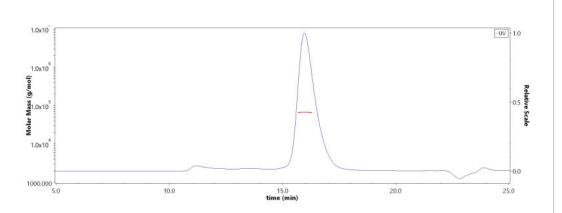
SDS-PAGE



Biotinylated Human LILRB2 Protein, His, Avitag on SDS-PAGE under reducing (R) condition. The gel was stained overnight with Coomassie Blue. The purity of the protein is greater than 90%.

Bioactivity-ELISA

SEC-MALS



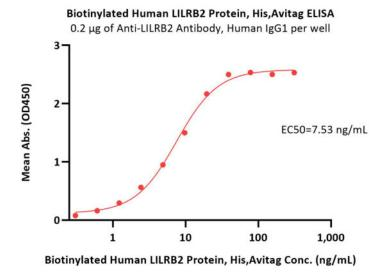
The purity of Biotinylated Human LILRB2 Protein, His, Avitag (Cat. No. LI2-H82E7) is more than 90% and the molecular weight of this protein is around 55-75 kDa verified by SEC-MALS.

<u>Report</u>

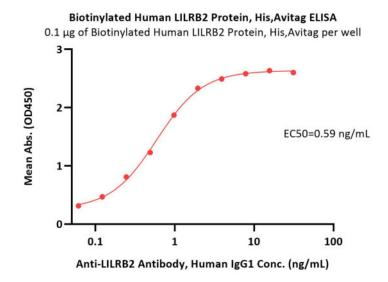
Biotinylated Human LILRB2 / CD85d / ILT4 Protein, His,Avitag™ (MALS verified)

Catalog # LI2-H82E7





Immobilized Anti-LILRB2 Antibody, Human IgG1 at 2 μ g/mL (100 μ L/well) can bind Biotinylated Human LILRB2 Protein, His,Avitag (Cat. No. LI2-H82E7) with a linear range of 0.3-20 ng/mL (QC tested).



Immobilized Biotinylated Human LILRB2 Protein, His,Avitag (Cat. No. LI2-H82E7) at 1 μ g/mL (100 μ L/well) on streptavidin (Cat. No. STN-N5116) precoated (0.5 μ g/well) plate can bind Anti-LILRB2 Antibody, Human IgG1 with a linear range of 0.1-2 ng/mL (Routinely tested).

Background

Leukocyte immunoglobulin-like receptor subfamily B member 2 (LILRB2) is also known as CD85 antigen-like family member D (CD85d), Immunoglobulin-like transcript 4 (ILT-4), Monocyte / macrophage immunoglobulin-like receptor 10 (MIR-10), which is a member of the subfamily B class of LIR receptors. LILRB2 is receptor for class I MHC antigens. LILRB2 recognizes a broad spectrum of HLA-A, HLA-B, HLA-C and HLA-G alleles. LILRB2 competes with CD8A for binding to class I MHC antigens. LILRB2 / CD85d inhibits FCGR1A-mediated phosphorylation of cellular proteins and mobilization of intracellular calcium ions.

Clinical and Translational Updates

Please contact us via <u>TechSupport@acrobiosystems.com</u> if you have any question on this product.