Catalog # ILA-M52H9



Synonym

IL2RA,CD25,p55,IL2-RA,IL-2-RA

Source

Mouse IL-2 R alpha, His Tag(ILA-M52H9) is expressed from human 293 cells (HEK293). It contains AA Glu 22 - Lys 236 (Accession # <u>P01590-1</u>). Predicted N-terminus: Glu 22

Molecular Characterization

IL-2 R alpha(Glu 22 - Lys 236) P01590-1 Poly-his

This protein carries a polyhistidine tag at the C-terminus

The protein has a calculated MW of 26.6 kDa. The protein migrates as 40-60 kDa under reducing (R) condition (SDS-PAGE) due to glycosylation.

Endotoxin

Less than 1.0 EU per μg by the LAL method.

Purity

>90% as determined by SDS-PAGE.

Formulation

Lyophilized from 0.22 μ m filtered solution in PBS, pH7.4 with trehalose as protectant.

Contact us for customized product form or formulation.

Reconstitution

Please see Certificate of Analysis for specific instructions.

For best performance, we strongly recommend you to follow the reconstitution protocol provided in the CoA.

Storage

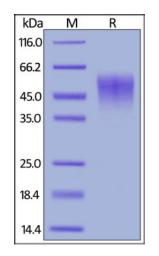
For long term storage, the product should be stored at lyophilized state at -20°C or lower.

Please avoid repeated freeze-thaw cycles.

This product is stable after storage at:

- -20°C to -70°C for 12 months in lyophilized state;
- -70°C for 3 months under sterile conditions after reconstitution.

SDS-PAGE



Mouse IL-2 R alpha, His Tag on SDS-PAGE under reducing (R) condition. The gel was stained with Coomassie Blue. The purity of the protein is greater than 90%.

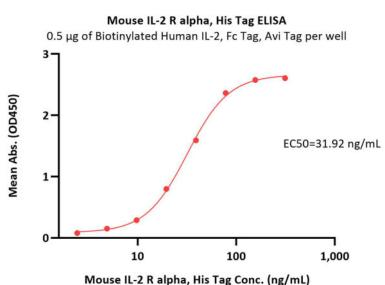
Bioactivity-ELISA



5/12/2023

Mouse IL-2 R alpha / CD25 Protein, His Tag

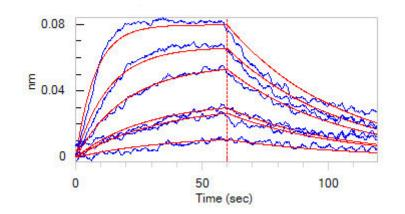




Immobilized Biotinylated Human IL-2, Fc Tag, Avi Tag (Cat. No. IL2-H82F3) at 5 μ g/mL (100 μ L/well) on Streptavidin (Cat. No. STN-N5116) precoated (0.5 μ g/well) plate, can bind Mouse IL-2 R alpha, His Tag (Cat. No. ILA-M52H9) with a linear range of 5-40 ng/mL (QC tested).

Immobilized Mouse IL-2 R alpha, His Tag (Cat. No. ILA-M52H9) at 5 μ g/mL (100 μ L/well) can bind Biotinylated Human IL-2, Fc Tag, Avi Tag (Cat. No. IL2-H82F3) with a linear range of 0.6-10 ng/mL (Routinely tested).

Bioactivity-BLI



Loaded Mouse IL-2 R alpha, His tag (Cat. No. ILA-M52H9) on HIS1K Biosensor, can bind Human IL-2, Tag Free with an affinity constant of 21.4 nM as determined in BLI assay (ForteBio Octet Red96e) (Routinely tested).

Background

Interleukin-2 receptor subunit alpha (IL2RA) is also known as IL-2R subunit alpha, IL-2-RA, IL2-RA, TAC antigen, p55, CD antigen CD25, is a type I transmembrane glycoprotein. IL2RA is expressed on activated T cells and regulatory T cells, and is capable of binding IL2 with low affinity by itself. However, a ligand-induced high affinity heterotrimeric receptor complex is produced when IL2RA is associated non-covelently with the IL2 receptor beta and gamma chain, and subsequently initiates the intacellular signal pathways such as MAPK or JAK/STAT. On dendritic cells (DC), CD25 has been previously regarded as an activation marker, while both murine and human DC can express CD25, they do not express the beta-chain of the IL-2 receptor, which is indispensable for the execution of IL-2 signaling.

Clinical and Translational Updates





Please contact us via TechSupport@acrobiosystems.com if you have any question on this product.

>>> www.acrobiosystems.com

5/12/2023