

Synonym

IL-15 R alpha, CD215, IL15RA, IL-15RA, IL-15R-alpha

Source

FITC-Labeled Human IL-15 R alpha, Fc Tag(ILA-HF255) is expressed from human 293 cells (HEK293). It contains AA Ile 31-Thr 205 (Accession # Q13261-1).

Predicted N-terminus: Ile 31

Molecular Characterization

IL-15 R alpha(Ile 31-Thr 205) Fc(Pro 100 - Lys 330)
Q13261-1 P01857

This protein carries a human IgG1 Fc tag at the C-terminus

The protein has a calculated MW of 44.8 kDa. The protein migrates as 60-80 kDa under reducing (R) condition (SDS-PAGE) due to glycosylation.

Conjugate

FITC

Excitation source: 488 nm spectral line, argon-ion laser

Excitation Wavelength: 488 nm

Emission Wavelength: 535 nm

Labeling

The primary amines in the side chains of lysine residues and the N-terminus of the protein are conjugated with FITC using standard chemical labeling method. The residual FITC is removed by molecular sieve treatment during purification process.

Protein Ratio

The FITC to protein molar ratio is 1.5-3.5.

Endotoxin

Less than 1.0 EU per μg by the LAL method.

Purity

>95% as determined by SDS-PAGE.

Formulation

Lyophilized from $0.22~\mu m$ filtered solution in PBS, 0.2~M Arginine, pH7.4 with trehalose as protectant.

Contact us for customized product form or formulation.

Reconstitution

Please see Certificate of Analysis for specific instructions.

For best performance, we strongly recommend you to follow the reconstitution protocol provided in the CoA.

Storage

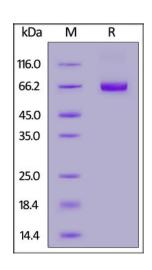
For long term storage, the product should be stored at lyophilized state at -20°C or lower.

Please protect from light and avoid repeated freeze-thaw cycles.

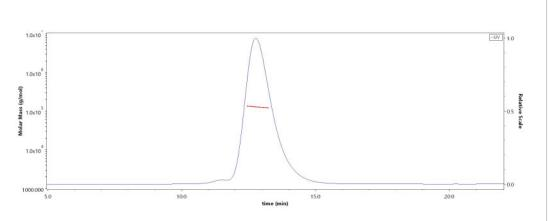
This product is stable after storage at:

- -20°C to -70°C for 12 months in lyophilized state;
- -70°C for 3 months under sterile conditions after reconstitution.

SDS-PAGE



SEC-MALS



FITC-Labeled Human IL-15 R alpha / CD215 Protein, Fc Tag (MALS verified)

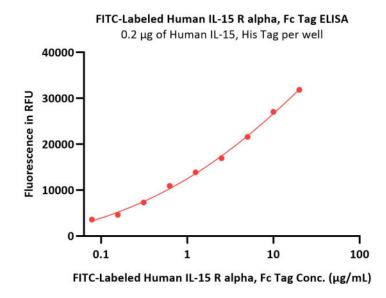
Catalog # ILA-HF255



FITC-Labeled Human IL-15 R alpha, Fc Tag on SDS-PAGE under reducing (R) condition. The gel was stained with Coomassie Blue. The purity of the protein is greater than 95%.

The purity of FITC-Labeled Human IL-15 R alpha, Fc Tag (Cat. No. ILA-HF255) is more than 85% and the molecular weight of this protein is around 115-140 kDa verified by SEC-MALS. Report

Bioactivity-ELISA



Immobilized Human IL-15, His Tag (Cat. No. IL5-H52H8) at 2 µg/mL (100 μL/well) can bind FITC-Labeled Human IL-15 R alpha, Fc Tag (Cat. No. ILA-HF255) with a linear range of $0.078-5 \mu g/mL$ (QC tested).

Background

IL15R is a heterotrimer of IL15RA, IL2RB and IL2RG. IL-15RA, also known as CD215, IL-15 R alpha, is a widely expressed 60 kDa transmembrane glycoprotein. High-affinity receptor for interleukin-15. Can signal both in cis and trans where IL15R from one subset of cells presents IL15 to neighboring IL2RG-expressing cells. Expression of different isoforms may alter or interfere with signal transduction. An interleukin (IL)-15 superagonist/IL-15 receptor α fusion complex (IL-15SA/IL-15RA; ALT-803) activates the IL-15 receptor on CD8 T cells and NK cells, and has shown significant anti-tumor. Signal transduction involves SYK. Higher levels of

Please contact us via <u>TechSupport@acrobiosystems.com</u> if you have any question on this product.

soluble sIL-15RA form in comparison with membrane-bound forms is present in all brain structures. **Clinical and Translational Updates**