Catalog # ILA-H8214



Synonym

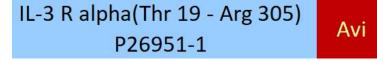
IL3R,IL3RA,IL-3Ra,IL-3R-alpha,IL3RAY,IL3RX,IL3RY,CD123 antigen,CD123,hIL3Ra,hIL-3Ra,MGC34174,IL-3 R alpha

Source

Biotinylated Human IL-3 R alpha Protein, Avitag(ILA-H8214) is expressed from human 293 cells (HEK293). It contains AA Thr 19 - Arg 305 (Accession # <u>P26951-1</u>).

Predicted N-terminus: Thr 19

Molecular Characterization



This protein carries an Avi tag (AvitagTM) at the C-terminus

The protein has a calculated MW of 35.3 kDa. The protein migrates as 53-63 kDa under reducing (R) condition (SDS-PAGE) due to glycosylation.

Labeling

Biotinylation of this product is performed using $Avitag^{TM}$ technology. Briefly, the single lysine residue in the Avitag is enzymatically labeled with biotin.


Protein Ratio

Passed as determined by the HABA assay / binding ELISA.

Endotoxin

Less than 1.0 EU per μg by the LAL method.

SDS-PAGE



Biotinylated Human IL-3 R alpha Protein, Avitag on SDS-PAGE under reducing (R) condition. The gel was stained with Coomassie Blue. The purity

Purity

>90% as determined by SDS-PAGE.

Formulation

Lyophilized from 0.22 μm filtered solution in PBS, pH7.4 with trehalose as protectant.

Contact us for customized product form or formulation.

Reconstitution

Please see Certificate of Analysis for specific instructions.

For best performance, we strongly recommend you to follow the reconstitution protocol provided in the CoA.

Storage

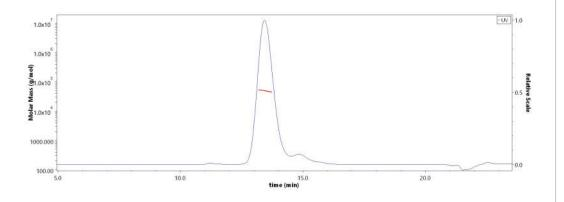
For long term storage, the product should be stored at lyophilized state at -20°C or lower.

Please avoid repeated freeze-thaw cycles.

This product is stable after storage at:

- -20°C to -70°C for 12 months in lyophilized state;
- -70°C for 3 months under sterile conditions after reconstitution.





The purity of Biotinylated Human IL-3 R alpha Protein, Avitag (Cat. No. ILA-H8214) is more than 85% and the molecular weight of this protein is around

of the protein is greater than 90%.

Bioactivity-ELISA

40-55 kDa verified by SEC-MALS. Report

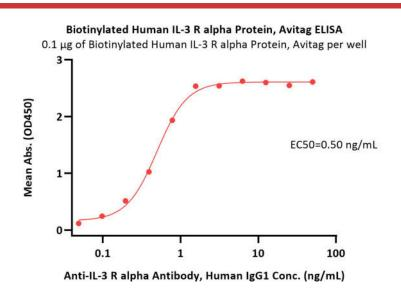
>>> www.acrobiosystems.com

5/17/2023

Biotinylated Human IL-3 R alpha / CD123 Protein, Avitag[™] (MALS verified)



Catalog # ILA-H8214



Immobilized Biotinylated Human IL-3 R alpha Protein, Avitag (Cat. No. ILA-H8214) at 1 μ g/mL (100 μ L/well) on streptavidin (Cat. No. STN-N5116) precoated (0.5 μ g/well) plate can bind Anti-IL-3 R alpha Antibody, Human IgG1 with a linear range of 0.1-2 ng/mL (QC tested).

Background

Interleukin 3 receptor alpha (low affinity) (IL3RA), also known as CD123 (Cluster of Differentiation 123) is a 70-kD glycoprotein member of the hematopoietin receptor superfamily. This protein associates with a beta subunit common to the receptors for IL-5 and granulocyte-macrophage colony-stimulating factor (GM-CSF) to form a high-affinity receptor for IL-3. The interleukin-3 receptor α chain (CD123) has been identified as a potential immunotherapeutic target because it is overexpressed in AML compared with normal hematopoietic stem cells.

Clinical and Translational Updates

Please contact us via TechSupport@acrobiosystems.com if you have any question on this product.



5/17/2023