Biotinylated Cynomolgus GUCY2C / Guanylyl cyclase C Protein, His,Avitag™ (MALS verified)

Avi

Catalog # GUC-C82E9



Synonym

GUCY2C,GUC2C,STAR,STA receptor,hSTAR,GC-C

Source

Biotinylated Cynomolgus GUCY2C Protein, His, Avitag(GUC-C82E9) is expressed from human 293 cells (HEK293). It contains AA Ser 24 - Gln 430 (Accession # XP 005570270.1).

Predicted N-terminus: Ser 24

Molecular Characterization

GUCY2C(Ser 24 - Gln 430) Poly-his XP_005570270.1

This protein carries a polyhistidine tag at the C-terminus, followed by an Avi tag (AvitagTM)

The protein has a calculated MW of 49.7 kDa. The protein migrates as 70-95 kDa when calibrated against Star Ribbon Pre-stained Protein Marker under reducing (R) condition (SDS-PAGE) due to glycosylation.

Labeling

Biotinylation of this product is performed using AvitagTM technology. Briefly, the single lysine residue in the Avitag is enzymatically labeled with biotin.

Protein Ratio

Passed as determined by the HABA assay / binding ELISA.

Endotoxin

Less than 1.0 EU per μg by the LAL method.

Purity

>95% as determined by SDS-PAGE.

>95% as determined by SEC-MALS.

Formulation

Lyophilized from 0.22 µm filtered solution in PBS, pH7.4 with trehalose as protectant.

Contact us for customized product form or formulation.

Reconstitution

Please see Certificate of Analysis for specific instructions.

For best performance, we strongly recommend you to follow the reconstitution protocol provided in the CoA.

Storage

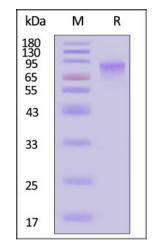
For long term storage, the product should be stored at lyophilized state at -20°C or lower.

Please avoid repeated freeze-thaw cycles.

This product is stable after storage at:

- -20°C to -70°C for 12 months in lyophilized state;
- -70°C for 3 months under sterile conditions after reconstitution.

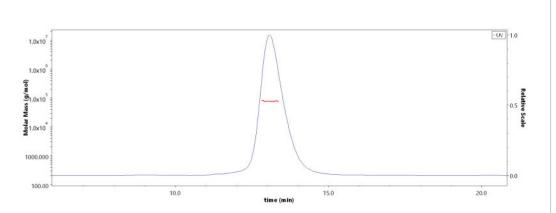
SDS-PAGE



Biotinylated Cynomolgus GUCY2C Protein, His, Avitag on SDS-PAGE under reducing (R) condition. The gel was stained with Coomassie Blue. The purity of the protein is greater than 95% (With Star Ribbon Pre-stained Protein Marker).

Bioactivity-ELISA

SEC-MALS

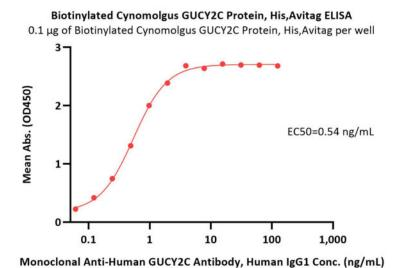


The purity of Biotinylated Cynomolgus GUCY2C Protein, His, Avitag (Cat. No. GUC-C82E9) is more than 95% and the molecular weight of this protein is around 70-90 kDa verified by SEC-MALS. Report

Biotinylated Cynomolgus GUCY2C / Guanylyl cyclase C Protein, His,Avitag™ (MALS verified)







Immobilized Biotinylated Cynomolgus GUCY2C Protein, His,Avitag (Cat. No. GUC-C82E9) at 1 μ g/mL (100 μ L/well) on streptavidin (Cat. No. STN-N5116) precoated (0.5 μ g/well) plate can bind Monoclonal Anti-Human GUCY2C Antibody, Human IgG1 with a linear range of 0.1-1 ng/mL (QC tested).

Background

GUCY2C (Guanylyl Cyclase C), also known as heat-stable enterotoxin receptor, is a type I transmembrane protein of the guanylate cyclase (gc) family that signal by producing cGMP. Guanylate cyclase C (GUCY2C) and its hormones guanylin and uroguanylin have recently emerged as one paracrine axis defending intestinal mucosal integrity against mutational, chemical, and inflammatory injury. GUCY2C murine CAR-T cells recognized and killed human colorectal cancer cells endogenously expressing GUCY2C. Thus, we have identified a human GUCY2C-specific CAR-T cell therapy approach that may be developed for the treatment of GUCY2C-expressing metastatic colorectal cancer.

Clinical and Translational Updates

Please contact us via <u>TechSupport@acrobiosystems.com</u> if you have any question on this product.