# Catalog # GP3-H52H7



#### Synonym

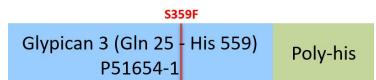
GPC3,OCI5,Glypican-3,GTR2-2,MXR7,DGSX,SDYS ,SGB,SGBS,SGBS1

#### Source

Human Glypican 3 (S359F), His Tag(GP3-H52H7) is expressed from human 293 cells (HEK293). It contains AA Gln 25 - His 559 (Accession # <u>P51654-1</u> (S359F)).

Predicted N-terminus: Gln 25

# **Molecular Characterization**



This protein carries a polyhistidine tag at the C-terminus.

This protein is partially processed into N and C-terminal fragment with calculated MW of 38.1 kDa and 24.6 kDa respectively. The protein migrates as 31 kDa (C-terminus), 43 kDa (N-terminus) and 66-75 kDa under reducing (R) condition (SDS-PAGE) due to glycosylation.

# Endotoxin

Less than 0.1 EU per  $\mu g$  by the LAL method.

# Purity

>90% as determined by SDS-PAGE.

>90% as determined by SEC-MALS.

# Formulation

Lyophilized from 0.22  $\mu$ m filtered solution in PBS, pH7.4 with trehalose as protectant.

Contact us for customized product form or formulation.

# Reconstitution

Please see Certificate of Analysis for specific instructions.

For best performance, we strongly recommend you to follow the reconstitution protocol provided in the CoA.

# Storage


For long term storage, the product should be stored at lyophilized state at -20°C or lower.

Please avoid repeated freeze-thaw cycles.

This product is stable after storage at:

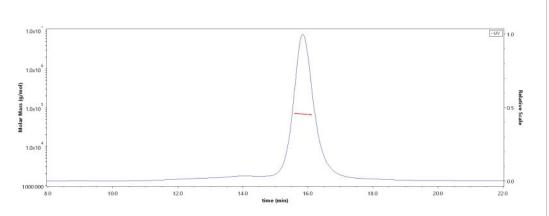
- -20°C to -70°C for 12 months in lyophilized state;
- -70°C for 3 months under sterile conditions after reconstitution.

# **SDS-PAGE**



Human Glypican 3 (S359F), His Tag on SDS-PAGE under reducing (R) condition. The gel was stained with Coomassie Blue. The purity of the protein is greater than 90%.

# SEC-MALS



The purity of Human Glypican 3 (S359F), His Tag (Cat. No. GP3-H52H7) is more than 90% and the molecular weight of this protein is around 62-74 kDa verified by SEC-MALS.

#### Report

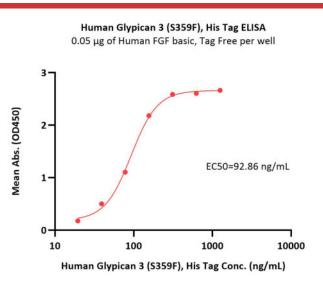
**Bioactivity-ELISA** 

>>> www.acrobiosystems.com

5/12/2023



#### Catalog # GP3-H52H7



Immobilized Human FGF basic, premium grade (Cat. No. BFF-H4117) at 0.5  $\mu$ g/mL (100  $\mu$ L/well) can bind Human Glypican 3 (S359F), His Tag (Cat. No. GP3-H52H7) with a linear range of 20-156 ng/mL (QC tested).

#### Background

Glypican-3 (GPC3) is also known as Intestinal protein OCI-5, GTR2-2, MXR7, which belongs to the glypican family. Glypican 3 / GPC-3 is highly expressed in lung, liver and kidney. Glypican-3 inhibits the dipeptidyl peptidase activity of DPP4. Glypican-3 may be involved in the suppression/modulation of growth in the predominantly mesodermal tissues and organs, and also may play a role in the modulation of IGF2 interactions with its receptor and thereby modulate its function.

# **Clinical and Translational Updates**

Please contact us via TechSupport@acrobiosystems.com if you have any question on this product.



5/12/2023