

Synonym

GHR,GHBP,GH receptor

Source

Biotinylated Human Growth Hormone R Protein, Fc, Avitag(GHR-H82F3) is expressed from human 293 cells (HEK293). It contains AA Ala 27 - Tyr 264 (Accession # P10912-1).

Predicted N-terminus: Ala 27

Molecular Characterization

GHR(Ala 27 - Tyr 264) Fc(Pro 100 - Lys 330) P10912-1 P01857

This protein carries a human IgG1 Fc tag at the C-terminus, followed by an Avi tag (AvitagTM)

The protein has a calculated MW of 55 kDa. The protein migrates as 65-90 kDa when calibrated against <u>Star Ribbon Pre-stained Protein Marker</u> under reducing (R) condition (SDS-PAGE) due to glycosylation.

Labeling

Biotinylation of this product is performed using AvitagTM technology. Briefly, the single lysine residue in the Avitag is enzymatically labeled with biotin.

Protein Ratio

Passed as determined by the HABA assay / binding ELISA.

Endotoxin

Less than 1.0 EU per µg by the LAL method.

Purity

>90% as determined by SDS-PAGE.

Formulation

Lyophilized from $0.22~\mu m$ filtered solution in PBS, pH7.4 with trehalose as protectant.

Contact us for customized product form or formulation.

Reconstitution

Please see Certificate of Analysis for specific instructions.

For best performance, we strongly recommend you to follow the reconstitution protocol provided in the CoA.

Storage

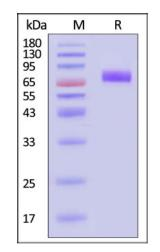
For long term storage, the product should be stored at lyophilized state at -20°C or lower.

Please avoid repeated freeze-thaw cycles.

This product is stable after storage at:

- -20°C to -70°C for 12 months in lyophilized state;
- -70°C for 3 months under sterile conditions after reconstitution.

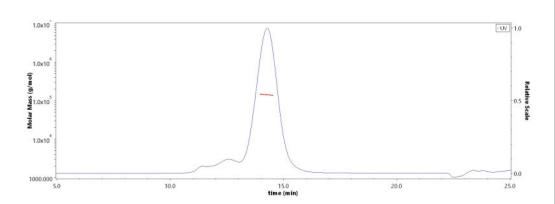
SDS-PAGE



Biotinylated Human Growth Hormone R Protein, Fc, Avitag on SDS-PAGE under reducing (R) condition. The gel was stained with Coomassie Blue. The purity of the protein is greater than 90% (With <u>Star Ribbon Pre-stained Protein Marker</u>).

Bioactivity-ELISA

SEC-MALS



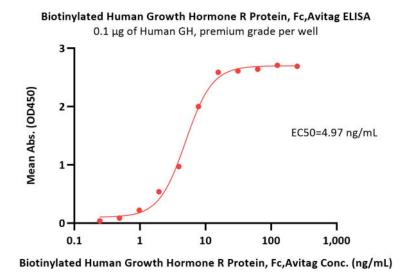
The purity of Biotinylated Human Growth Hormone R Protein, Fc,Avitag (Cat. No. GHR-H82F3) is more than 85% and the molecular weight of this protein is around 130-150 kDa verified by SEC-MALS.

Report

Biotinylated Human Growth Hormone R Protein, Fc,Avitag™ (MALS verified)







Immobilized Human GH, premium grade (Cat. No. GH1-H4118) at 1 μ g/mL (100 μ L/well) can bind Biotinylated Human Growth Hormone R Protein, Fc,Avitag (Cat. No. GHR-H82F3) with a linear range of 0.2-8 ng/mL (QC tested).

Background

Growth hormone receptor (GHR) is also known as somatotropin receptor, growth hormone-binding protein (GHBR), which belongs to the type I cytokine receptor family or Type 1 subfamily. GHR contains one fibronectin type-III domain. GHR / GHBR is expressed in various tissues with high expression in liver and skeletal muscle. The soluble form (GHBP) is produced by phorbol ester-promoted proteolytic cleavage at the cell surface (shedding) by ADAM17/TACE. GHR is receptor for pituitary gland growth hormone involved in regulating postnatal body growth. On ligand binding, couples to the JAK2/STAT5 pathway. The soluble form (GHBP) acts as a reservoir of growth hormone in plasma and may be a modulator/inhibitor of GH signaling.

Clinical and Translational Updates

Please contact us via <u>TechSupport@acrobiosystems.com</u> if you have any question on this product.