

#### Synonym

Serum albumin, ALB, Alb

#### **Source**

Cynomolgus Serum Albumin, His Tag (CSA-C52H4) is expressed from human 293 cells (HEK293). It contains AA Asp 25 - Ala 608 (Accession # <u>A2V9Z4-1</u>). Predicted N-terminus: Asp 25

#### **Molecular Characterization**

ALB(Asp 25 - Ala 608) A2V9Z4-1

Poly-his

This protein carries a polyhistidine tag at the C-terminus.

The protein has a calculated MW of 67.9 kDa. The protein migrates as 66 kDa under reducing (R) condition (SDS-PAGE).

#### **Endotoxin**

Less than 1.0 EU per µg by the LAL method.

# **Purity**

>95% as determined by SDS-PAGE.

>90% as determined by SEC-MALS.

### **Formulation**

Lyophilized from  $0.22~\mu m$  filtered solution in PBS, pH7.4. Normally trehalose is added as protectant before lyophilization.

Contact us for customized product form or formulation.

### Reconstitution

Please see Certificate of Analysis for specific instructions.

For best performance, we strongly recommend you to follow the reconstitution protocol provided in the CoA.

#### **Storage**


For long term storage, the product should be stored at lyophilized state at -20°C or lower.

Please avoid repeated freeze-thaw cycles.

This product is stable after storage at:

- -20°C to -70°C for 12 months in lyophilized state;
- -70°C for 3 months under sterile conditions after reconstitution.

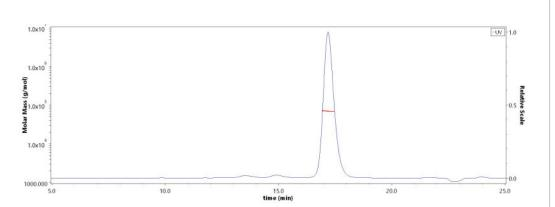
### **SDS-PAGE**



Cynomolgus Serum Albumin, His Tag on SDS-PAGE under reducing (R) condition. The gel was stained overnight with Coomassie Blue. The purity of the protein is greater than 95%.

# **Bioactivity-SPR**

### **SEC-MALS**



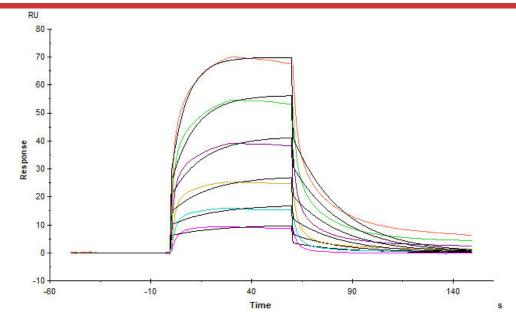
The purity of Cynomolgus Serum Albumin, His Tag (Cat. No. CSA-C52H4) was more than 90% and the molecular weight of this protein is around 60-75 kDa verified by SEC-MALS.

Report

# Cynomolgus Serum Albumin Protein, His Tag (MALS verified)

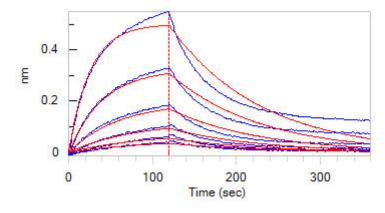






Cynomolgus Serum Albumin Protein, His Tag (Cat. No. CSA-C52H4) immobilized on CM4 Chip can bind Cynomolgus / Rhesus macaque FCGRT&B2M Heterodimer Protein, His Tag&Strep II Tag (Cat. No. FCM-C5284) with an affinity constant of 0.235  $\mu$ M as determined in a SPR assay (Biacore T200) (Routinely tested).

## **Bioactivity-BLI**



Loaded Biotinylated Cynomolgus / Rhesus macaque FcRn Heterodimer Protein, His,Avitag (SPR verified)(Cat. No. FCM-C82W3) on SA Biosensor, can bind Cynomolgus Serum Albumin, His Tag(Cat. No. CSA-C52H4) with an affinity constant of 0.617  $\mu$ M as determined in BLI assay (ForteBio Octet Red96e) (Routinely tested).

# Background

serum albumin (SA) is also known as ALB, which is the main protein of plasma and has a good binding capacity for water, Ca2+,Na+,K+,fatty acids,hormones, bilirubin and drugs. The main function of SA is the regulation of the colloidal osmotic pressure of blood. As Major zinc transporter in plasma, SA typically binds about 80% of all plasma zinc. A variant structure of albumin could lead to increased binding of zinc resulting in an asymptomatic augmentation of zinc concentration in the blood. Defects in serum albumin can cause familial dysalbuminemic hyperthyroxinemia which is a form of euthyroid hyperthyroxinemia that is due to increased affinity of serum albumin for T4. It is the most common cause of inherited euthyroid hyperthyroxinemia in Caucasian population.

### **Clinical and Translational Updates**

Please contact us via <u>TechSupport@acrobiosystems.com</u> if you have any question on this product.