Catalog # CDA-R52H4



Synonym

CD32a,FCGR2A,CD32,FCG2,FCGR2A1,IGFR2

Source

Rhesus macaque CD32a, His Tag (CDA-R52H4) is expressed from human 293 cells (HEK293). It contains AA Gln 34 - Ile 217 (Accession # <u>NP_001244229.1</u>).

Predicted N-terminus: Gln 34

Molecular Characterization

CD32a(Gln 34 - Ile 217) Poly-his NP 001244229.1

This protein carries a polyhistidine tag at the C-terminus.

The protein has a calculated MW of 22.3 kDa. The protein migrates as 31-35 kDa under reducing (R) condition (SDS-PAGE) due to glycosylation.

Endotoxin


Less than 1.0 EU per μ g by the LAL method.

Purity

>90% as determined by SDS-PAGE.

>90% as determined by SEC-MALS.

SDS-PAGE



Rhesus macaque CD32a, His Tag on SDS-PAGE under reducing (R) condition. The gel was stained overnight with Coomassie Blue. The purity of the protein is greater than 90%.

Formulation

Lyophilized from $0.22 \ \mu m$ filtered solution in PBS, pH7.4. Normally trehalose is added as protectant before lyophilization.

Contact us for customized product form or formulation.

Reconstitution

Please see Certificate of Analysis for specific instructions.

For best performance, we strongly recommend you to follow the reconstitution protocol provided in the CoA.

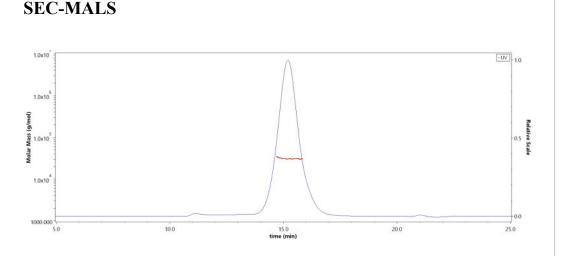
Storage

For long term storage, the product should be stored at lyophilized state at -20°C or lower.

Please avoid repeated freeze-thaw cycles.

This product is stable after storage at:

- -20°C to -70°C for 12 months in lyophilized state;
- -70° C for 12 months under sterile conditions after reconstitution.



The purity of Rhesus macaque CD32a, His Tag (Cat. No. CDA-R52H4) was more than 90% and the molecular weight of this protein is around 25-35 kDa verified by SEC-MALS.

<u>Report</u>

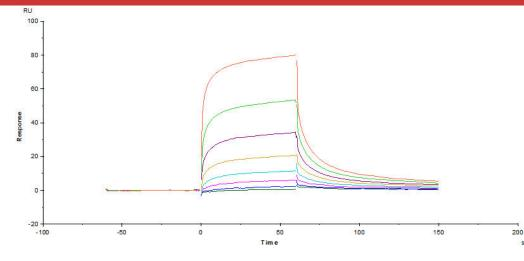
Bioactivity-SPR

>>> www.acrobiosystems.com

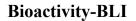
8/19/2021

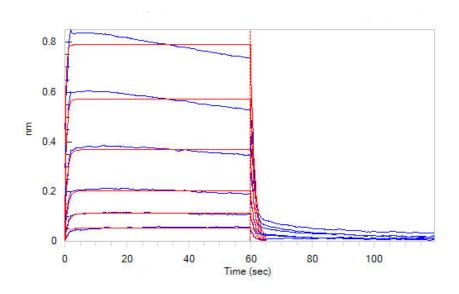


Catalog # CDA-R52H4

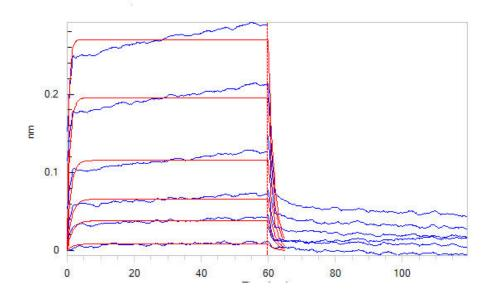


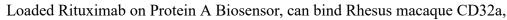
Rhesus macaque CD32a, His Tag (Cat. No. CDA-R52H4) captured on CM5 Chip via anti-His antibody can bind Rituximab with an affinity constant of 3.89 μ M as determined in SPR assay (Biacore T200) (QC tested).

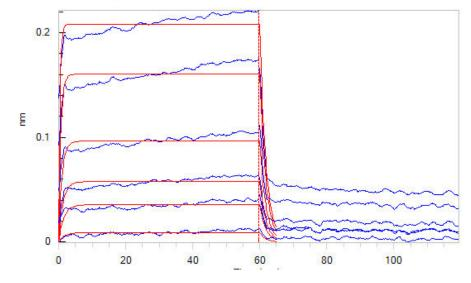




Loaded Rhesus macaque CD32a, His Tag (Cat. No. CDA-R52H4) on HIS1K Biosensor, can bind Rituximab with an affinity constant of 3.3μ M as determined in BLI assay (ForteBio Octet Red96e) (Routinely tested).







Loaded Rituximab on FAB2G Biosensor, can bind Rhesus macaque CD32a, His Tag (Cat. No. CDA-R52H4) with an affinity constant of 5.8 μ M as determined in BLI assay (ForteBio Octet Red96e) (Routinely tested).

His Tag (Cat. No. CDA-R52H4) with an affinity constant of 7.8 μ M as determined in BLI assay (ForteBio Octet Red96e) (Routinely tested).

Background

>> www.acrobiosystems.com

8/19/2021

Rhesus macaque Fc gamma RIIA / CD32a Protein, His Tag (SPR & BLI & MALS verified)



Catalog # CDA-R52H4

Receptors for the Fc region of IgG (Fc γ R) are members of the Ig superfamily that function in the activation or inhibition of immune responses. Three classes of human Fc γ Rs: RI (CD64), RII (CD32), and RIII (CD16), which generate multiple isoforms, are recognized. There are three genes for human Fc γ RII /CD32 (A, B, and C) and one for mouse Fc γ RII B (CD32B). CD32 is a low affinity receptor for IgG. The activating isoform, CD32A, is expressed on monocytes, neutrophils, platelets and dendritic cells. CD32A is expressed on many immune cell types (macrophage, neutrophil, eosinophils, platelets, dendritic cells and Langerhan cells), where inhibitory ITIMbearing receptors may also be coexpressed and coengaged by specific ligands. CD32A delivers an activating signal upon ligand binding, and results in the initiation of inflammatory responses including cytolysis, phagocytosis, degranulation and cytokine production. The responses can be modulated by signals from the coexpressed inhibitory receptors such as CD32B, and the strength of the signal is dependent on the ratio of expression of the activating and inhibitory receptors.

Clinical and Translational Updates

Please contact us via TechSupport@acrobiosystems.com if you have any question on this product.



