

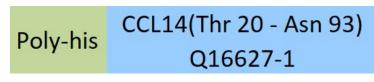
Synonym

C-C motif chemokine 14,Chemokine CC-1/CC-3,HCC-1/HCC-3,HCC-1(1-74),NCC-2,Small-inducible cytokine A14,CCL14,NCC2, SCYA14

Source

Human CCL14, His Tag (CC4-H5249) is expressed from human 293 cells (HEK293). It contains AA Thr 20 - Asn 93 (Accession # Q16627-1). Predicted N-terminus: His

Molecular Characterization



This protein carries a polyhistidine tag at the N-terminus.

The protein has a calculated MW of 10.7 kDa. The protein migrates as 14-15 kDa under reducing (R) condition (SDS-PAGE) due to glycosylation.

Endotoxin

Less than 1.0 EU per µg by the LAL method.

Purity

>95% as determined by SDS-PAGE.

Formulation

Lyophilized from $0.22~\mu m$ filtered solution in PBS, pH7.4. Normally trehalose is added as protectant before lyophilization.

Contact us for customized product form or formulation.

Reconstitution

Please see Certificate of Analysis for specific instructions.

For best performance, we strongly recommend you to follow the reconstitution protocol provided in the CoA.

Storage


For long term storage, the product should be stored at lyophilized state at -20°C or lower.

Please avoid repeated freeze-thaw cycles.

This product is stable after storage at:

- -20°C to -70°C for 12 months in lyophilized state;
- -70°C for 3 months under sterile conditions after reconstitution.

SDS-PAGE



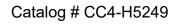
Human CCL14, His Tag on SDS-PAGE under reducing (R) condition. The gel was stained overnight with Coomassie Blue. The purity of the protein is greater than 95%.

Background

CCL14 has weak activity on human monocytes and acts via receptors that also recognize MIP-1 alpha. It induces intracellular Ca2+ changes and enzyme release, but no chemotaxis, at concentrations of 100-1,000 nM, and is inactive on T-lymphocytes, neutrophil

Clinical and Translational Updates

Human CCL14 / HCC-1 Protein, His Tag





Please contact us via <u>TechSupport@acrobiosystems.com</u> if you have any question on this product.