



### Synonym

Cadherin-17,CDH17,HPT-1,LI-cadherin

#### Source

Cynomolgus Cadherin-17 Protein, Fc Tag(CA7-C5253) is expressed from human 293 cells (HEK293). It contains AA Lys 30 - Thr 792 (Accession # A0A2K5X8I8-1).

Predicted N-terminus: Lys 30

## **Molecular Characterization**

Cadherin-17(Lys 30 - Thr 792) Fc(Pro 100 - Lys 330)
A0A2K5X8I8-1 P01857

This protein carries a human IgG1 Fc tag at the C-terminus.

The protein has a calculated MW of 111.1 kDa. The protein migrates as 130-150 kDa when calibrated against <u>Star Ribbon Pre-stained Protein Marker</u> under reducing (R) condition (SDS-PAGE) due to glycosylation.

#### **Endotoxin**

Less than 1.0 EU per µg by the LAL method.

### **Purity**

>90% as determined by SDS-PAGE.

>90% as determined by SEC-MALS.

#### **Formulation**

Lyophilized from  $0.22~\mu m$  filtered solution in PBS, pH7.4 with trehalose as protectant.

Contact us for customized product form or formulation.

#### Reconstitution

Please see Certificate of Analysis for specific instructions.

For best performance, we strongly recommend you to follow the reconstitution protocol provided in the CoA.

#### **Storage**


For long term storage, the product should be stored at lyophilized state at -20°C or lower.

Please avoid repeated freeze-thaw cycles.

This product is stable after storage at:

- -20°C to -70°C for 12 months in lyophilized state;
- -70°C for 3 months under sterile conditions after reconstitution.

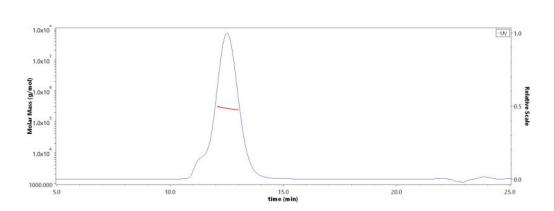
### **SDS-PAGE**



Cynomolgus Cadherin-17 Protein, Fc Tag on SDS-PAGE under reducing (R) condition. The gel was stained with Coomassie Blue. The purity of the protein is greater than 90% (With <u>Star Ribbon Pre-stained Protein Marker</u>).

## **Bioactivity-ELISA**

### **SEC-MALS**



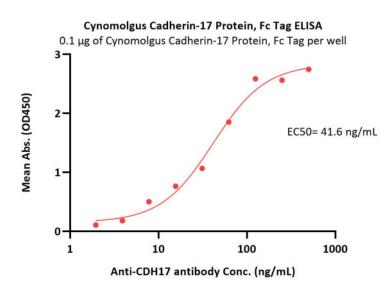
The purity of Cynomolgus Cadherin-17 Protein, Fc Tag (Cat. No. CA7-C5253) is more than 90% and the molecular weight of this protein is around 245-285 kDa verified by SEC-MALS.

<u>Report</u>

# Cynomolgus Cadherin-17 / CDH17 Protein, Fc Tag (MALS verified)







Immobilized Cynomolgus Cadherin-17 Protein, Fc Tag (Cat. No. CA7-C5253) at 1  $\mu$ g/mL (100  $\mu$ L/well) can bind Anti-CDH17 antibody with a linear range of 2-63 ng/mL (QC tested).

# Background

Cadherin-17, also known as liver-intestine (LI) Cadherin, belongs to the cadherin family of calcium-dependent cell adhesion molecules. In vivo studies showed CDH17 knockout resulted in apoptotic PC tumor death through activating caspase-3 activity. Taken together, CDH17 functions as an oncogenic molecule critical to PC growth by regulating tumor apoptosis signaling pathways and CDH17 could be targeted to develop an anti-PC therapeutic approach.

# **Clinical and Translational Updates**

